
# FW3400 W/ NEW Swing Arm Rotary End Seal



- INCREASED DWELL TIME
- INCREASED SEALING QUALITY AT HIGH SPEED
- EASILY CHANGES BETWEEN STD OR SWING ARM ROTARY END SEAL
- FLEXIBILITY for WIDE VARIETY OF PRODUCT / FILM TYPES



# **MACHINERY SPECIFICATIONS**

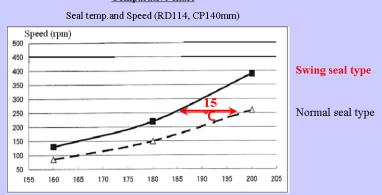
Machine Model		FW-3400/3700	FW-3410/3710
Operating Speed*		10-450 packs/min	10-300 packs/min
AC Infeed Drive Motor		300W	300W
Film Width		16.75" Max.	23.5" Max.
Film Cutoff Length*		1.5" - 17.5"	2.25" - 17.5"
Product	Width	7" Max.	11" Max.
Dimensions	Height	4" Max.	4" Max.
Machine Weight		1875 lbs.	1985 lbs.

# Features

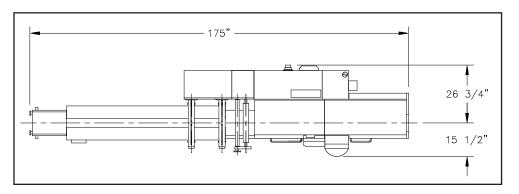
Heater for End seal is 15 degrees less then normal end seal.

Energy saving of approx. 9% on whole machine.

### Comparative chart



## **MACHINE LAYOUT**



# **Formost Fuji Corporation**

19211 144th Avenue NE • Woodinville, WA 98072 salesoffice@formostfuji.com

www.formostfuji.com